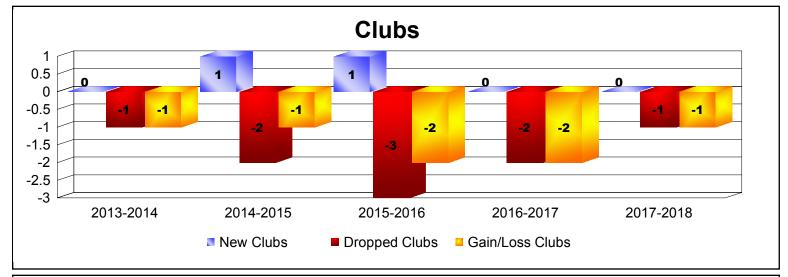
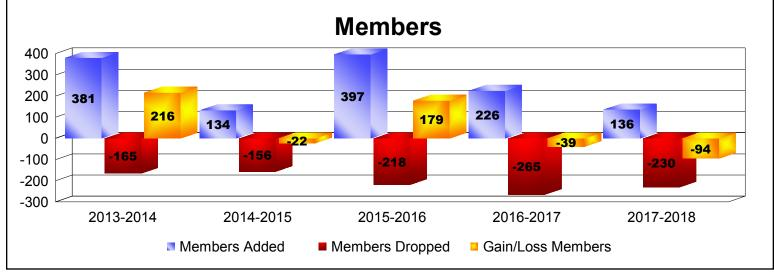
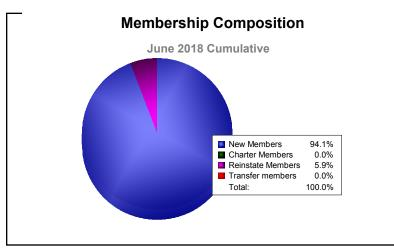
District 333 B

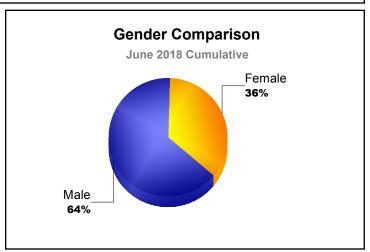
As of June 2018 Cumulative

Year	New Clubs	Dropped Clubs	Gain/ Loss Clubs	New Members	Charter Members	Reinstate Members	Transfer Members	Total Member Added	Total Members Dropped	Gain/ Loss Members
2013-2014	0	-1	-1	364	0	17	0	381	-165	216
2014-2015	1	-2	-1	112	20	1	1	134	-156	-22
2015-2016	1	-3	-2	360	26	2	9	397	-218	179
2016-2017	0	-2	-2	198	0	12	16	226	-265	-39
2017-2018	0	-1	-1	128	0	8	0	136	-230	-94
Average	0	-2	-1	232	9	8	5	255	-207	48









MBR0065 Page 1 of 1 8/27/2018 9:23:43AM